



Lesson Plan Summary Magic Tree House Fact Tracker: Sharks and Other Predators

Jawesome Shark Skills

| EACH STUDENT WILL: | COMMON CORE STANDARDS ADDRESSED: |
|--|--|
| Read and discuss new vocabulary words and facts in the <u>Sharks and Other</u> <u>Predators</u> Fact Tracker. | READING: • KEY IDEAS AND DETAILS (RI2.1, RI3.1, RI4.1) |
| Match vocabulary to meanings in a crossword puzzle. | Ask and answer such questions as <i>who, what, where, when, why,</i> and <i>how</i> to demonstrate understanding of key details in a text. (RI2.1) |
| Using a book-hunt format, complete a diagram and write facts describing the adaptations of a shark's body. | CRAFT AND STRUCTURE (RI2.4, RI3.4, RI4.4) Determine the meaning of words and phrases in a text relevant to grade specific topic or subject area (RI2.4) |
| Compare and contrast shark teeth and discover how scientists identify kinds of sharks by their teeth using a Venn diagram. Compare and contrast different kinds of sharks using a Venn diagram. | WRITING: PRODUCTION AND DISTRIUTION OF WRITING (W2.5, W3.5, W4.5) With guidance and support from adults and peers, focus on a topic and strengthen writing as needed by revising and editing (W2.5) TEXT TYPES and PURPOSES (W2.2, W3.2, W4.2, W5.2) Write informative/explanatory texts in which they introduce a topic, use facts and definitions to develop points, and provide a concluding statement or section. (W2.2) |

Created by: Carol Hartnett, Adjunct Professor, Pepperdine University and California State University Channel Islands





Lesson Plan Magic Tree House Fact Tracker: Sharks and Other Predators

Jawesome Shark Skills

This lesson includes skills pages/puzzles and a shark body diagram for developing vocabulary as well as a Venn diagram graphic organizer for a study in compare and contrast. Thematic writing paper is also included.

MATERIALS NEEDED

- copies of Fact Tracker Sharks and Other Predators/ one per student is ideal.
- crayons, markers, colored pencils
- crossword puzzle, vocabulary word scramble, shark jaw Venn diagram, thematic writing paper (included in Appendix)

DIRECTIONS:

• Show a video clip or photos of sharks. A suggestion might be to engage the students in an elementary version of "Shark Week!" Some selected appropriate options for children are listed here:

10 Creepiest Shark Species <u>https://youtu.be/df_JpBr7vU</u>

Information about the Great White Shark <u>https://youtu.be/rEAtPU84j3E</u>

Great White Shark Video for Kids (approx. 9 min.) https://youtu.be/MXLX0mHF67M

Learn about Sharks https://youtu.be/hUXnSt_yCxM

- Review the vocabulary list in the appendix.
- Read and discuss pages 1-54 in the Fact Tracker <u>Sharks and Other Predators</u> either independently or in small groups.
- Provide the crossword puzzle, the word scramble, and/or the diagram for vocabulary practice. These pages were designed to use with the Fact Tracker as a resource for answers during a "book hunt" as students search the text for the answers.
- Students use the Fact Tracker to help describe and write factual information related to their completed diagram about the shark's body adaptations.

FT53-2LP0815

- Additionally, the students can use the "jaws" Venn diagram to visually
 organize an informational writing piece comparing and contrasting
 different kinds of sharks <u>or</u> different kinds of sharks' teeth. (see page 40)
- Final-copy thematic writing paper is provided for use following self, peer or adult-assisted editing activity.

OPTIONAL ACTIVITIES:

- Also included is a vocabulary crossword puzzle for "Big Cat Predators" from the second half of the Fact Tracker book.
- Using Crayola Model Magic, have students refer to the photos on page 40 in the Fact Tracker as a guide to creating different shark teeth models for classroom display and/or the compare and contrast writing activity.



APPENDIX for Jawesome Shark Skills follows...

The JAWESOME APPENDIX

VOCABULARY LIST

For SHARKS AND OTHER PREDATORS

 \circ habitat

 \circ cartilage

 \circ omnivores

 \circ carnivores

 \circ predator

scavenger

 \circ camouflage

 \circ lateral line


 \circ placoid

oapex

o prey

SHARKS and OTHER PREDATORS

Complete the crossword below using the clues found in the Fact Tracker



| NI | AN | A D | |
|-----|----|-----|-----|
| IN. | AN | 1 E | ÷ _ |

ACROSS:

2. The top of something.

5. A place where certain animals live, which has climate, food, water and plants they need to survive.

6. This means the animals will eat some dead animals that they find.

9. A line of nerves that run along both sides of a shark that picks up movements in the water and sends the information to the shark's brain.

10. Animals that eat both plants and animals.

11. An animal that survives by eating other animals.

DOW N:

1. Creatures that are eaten by other animals.

2. The way the bodies and brains of predators are made to help catch their prey.

3. The natural colors of creatures that look the same as the world around them.

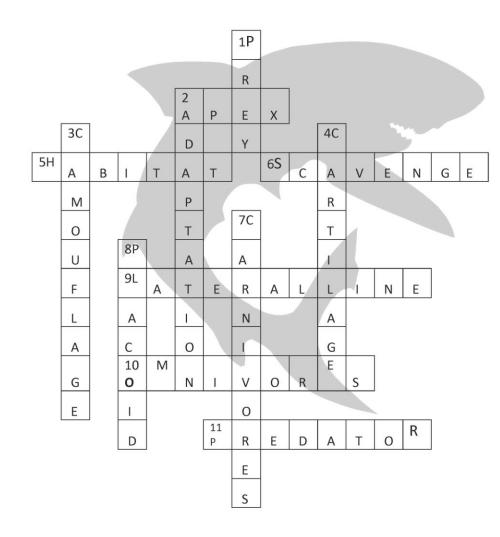
4. Tissue that feels hard but is lighter and more flexible than bone.

7. Animals that depend on meat to survive.

8. Small scales that look like tiny teeth and feel like sandpaper.

SHARKS and OTHER PREDATORS

Complete the crossword below using the clues found in the Fact Tracker



NAME:

ACROSS:

2. The top of something.

5. A place where certain animals live, which has climate, food, water and plants they need to survive.

6. This means the animals will eat some dead animals that they find.

9. A line of nerves that run along both sides of a shark that picks up movements in the water and sends the information to the shark's brain.

10. Animals that eat both plants and animals.

11. An animal that survives by eating other animals.

DOW N:

1. Creatures that are eaten by other animals.

2. The way the bodies and brains of predators are made to help catch their prey.

3. The natural colors of creatures that look the same as the world around them.

4. Tissue that feels hard but is lighter and more flexible than bone.

7. Animals that depend on meat to survive.

8. Small scales that look like tiny teeth and feel like sandpaper.

NAME_

SHARKS AND OTHER PREDATORS

UNSCRAMBLE EACH OF THE CLUE WORDS. USE THE HINT PAGE NUMBER IF NEEDED.

| HITTAAB HINT: page 16 | |
|-------------------------------|--|
| MOOVENRI HINT: page 16 | |
| HINT: page 15 | |
| HINT: page 20 | 0 |
| HINT: page 14 | |
| LAMACGOFUE HINT: page 18 | |
| NAPTODAITA HINT: page 17 | 0 |
| EATIRALGC HINT: page 34 | |
| LATLEAR NEIL HINT: page 45 | |
| TAKE ALL OF TH AND THEN U | HE LETTERS THAT APPEAR IN THE O BOXES NSCRAMBLE THOSE FOR THE MYSTERY WORD! |
| | |
| MYSTERY WORD: | |
| T | |
| | |

SHARKS AND OTHER PREDATORS

UNSCRAMBLE EACH OF THE CLUE WORDS. USE THE HINT PAGE NUMBER IF NEEDED.

en

HITTAAB HINT: page 16

NAME.

MOOVENRI HINT: page 16

NAVCIRREO HINT: page 15

EAXP HINT: page 20

PEYR HINT: page 14


LAMACGOFUE HINT: page 18

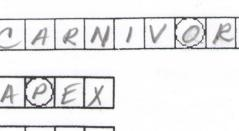
NAPTODAITA HINT: page 17

EATIRALGC HINT: page 34

LATLEAR NEIL HINT: page 45


> TAKE ALL OF THE LETTERS THAT APPEAR IN THE BOXES AND THEN UNSCRAMBLE THOSE FOR THE MYSTERY WORD!





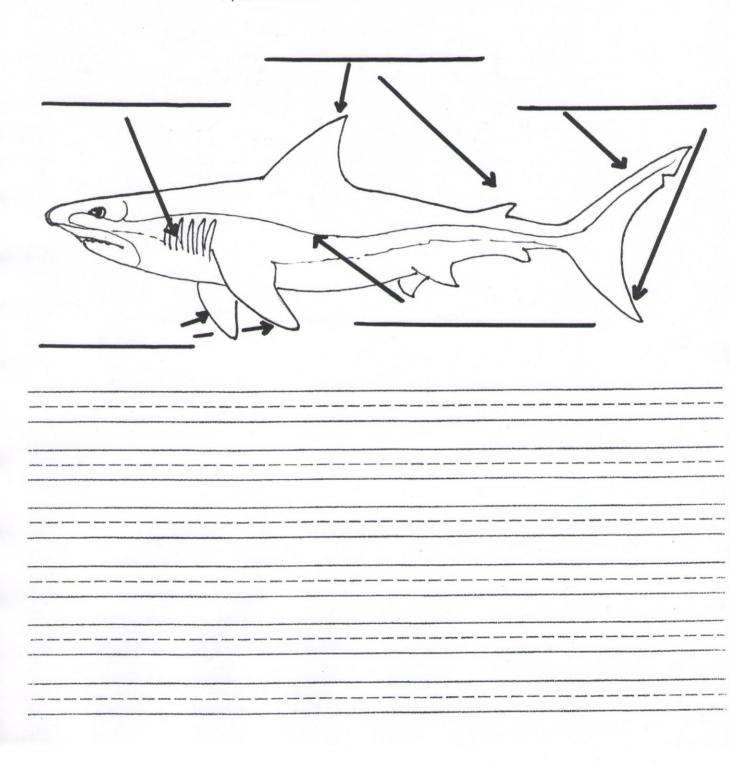
PREY

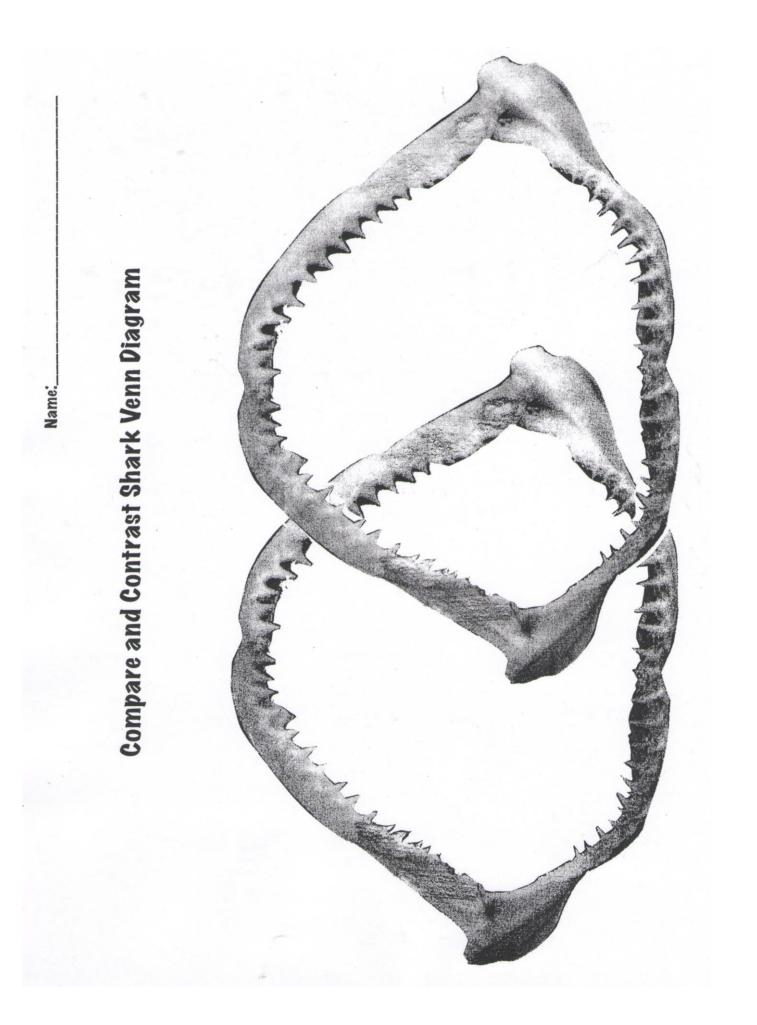
CAMOUFLAGE

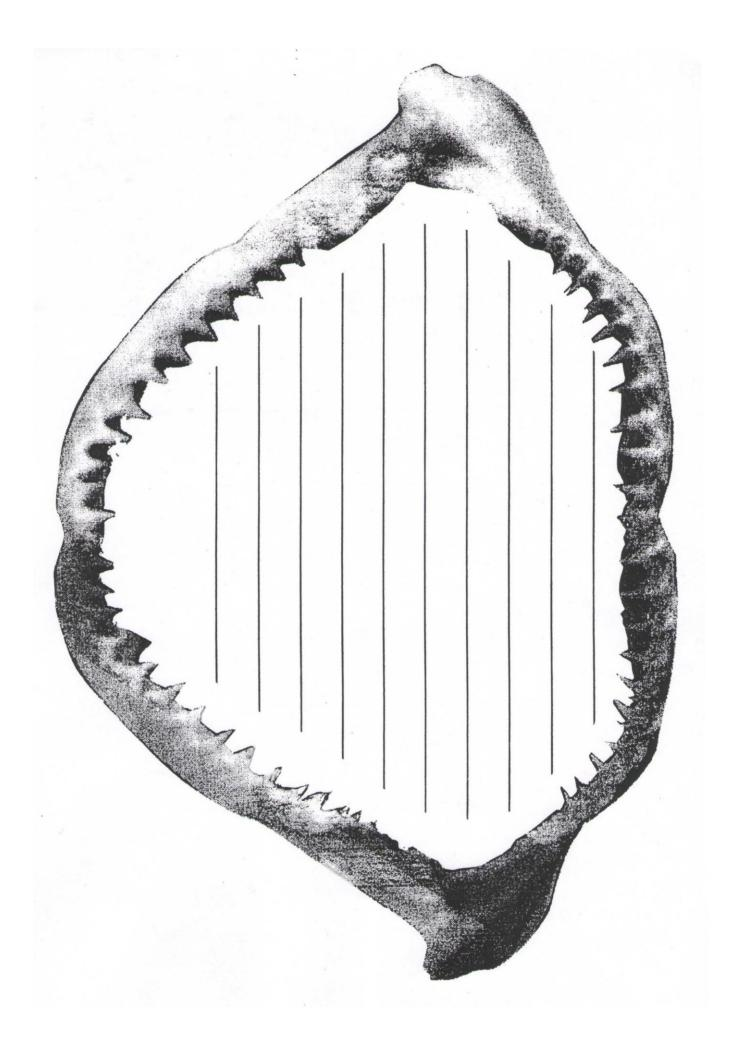


Name:

Shark Diagram and Some "Jawesome" Facts Research and find the shark diagram in the Fact Tracker. Explain about the sharks body and how it is adapted for swimming.








-- ------- --Managers Streetman ------------------ -- and manifer desired screens on - ------ ------------ --------.... -. . ---------- --

CROSSWORDS WITH THE BIG CATS!



ACROSS:

3. This cat can go from 0 to 70mph in just seconds. (p. 61)

4.This big cat roams the steamy jungles of South and Central America. (p. 58)

5. The natural way of acting that animals are born with. (p. 55)

7. This big cat can feast on 20 pounds of meat at one time. (p. 60)

DOWN:


1. This part of the big cats body is especially helpful in the dark. (p. 65)

2. A sharp tooth used to grab the big cats' prey and kill it quickly. (p. 59)

3. This cat is also known as a puma or mountain lion. (p. 59)

6. Although most big cats do not live in groups, this one hangs out in families called prides. (p. 58)

CROSSWORDS WITH THE BIG CATS!



3. This cat can go from 0 to 70mph in just seconds.

4. This big cat roams the steamy jungles of South and Central America.

5. The natural way of acting that animals are born with.

7. This big cat can feast on 20 pounds of meat at one time.

DOVVIN.


1. This part of the big cats body is especially helpful in the dark.

2. A sharp tooth used to grab the big cats' prey and kill it quickly.

3. This cat is also known as a puma or mountain lion.

6. Although most big cats do not live in groups, this one hangs out in families called prides.

CROSSWORDS WITH THE BIG CATS!



ACROSS:

3. This cat can go from 0 to 70mph in just seconds. (p. 61)

4. This big cat roams the steamy jungles of South and Central America. (p. 58)

5. The natural way of acting that animals are born with. (p. 55)

7. This big cat can feast on 20 pounds of meat at one time. (p. 60)

DOWN:

1. This part of the big cats body is especially helpful in the dark. (p. 65)

2. A sharp tooth used to grab the big cats' prey and kill it quickly. (p. 59)

3. This cat is also known as a puma or mountain lion. (p. 59)

6. Although most big cats do not live in groups, this one hangs out in families called prides. (p. 58)