



Lesson Plan Summary Magic Tree House Fact Tracker: American Revolution The ABC's of the American Revolution

An informational book research project

EACH STUDENT WILL:

- Choose a vocabulary word for each letter of the alphabet from the <u>American</u> Revolution Fact Tracker.
- Draw a picture for each vocabulary word from A to Z
- Research facts from the <u>American</u> <u>Revolution</u> Fact Tracker
- Write one fact for each vocabulary word.
 Short paragraph for third grade and above.
- Write an Author's Concluding Statement or About the Author
- Illustrate a cover
- Read the ABC book to classmates or present in an exhibit.

COMMON CORE STANDARDS ADDRESSED:

(The standard for one grade level is explained. The codes for applicable grade levels are listed.)

READING:

• CRAFT AND STRUCTURE(RI1.4, RI2.4, RI3.4, RI4.4,RI5.4)

Determine the meaning of words and phrases in a text relevant to grade specific topic or subject area (RI2.4)

WRITING:

 TEXT TYPES AND PURPOSES (WI1.2, WI2.2, WI3.2, WI4.2, WI5.2)

Write informative/explanatory texts in which they introduce a topic, use facts and definitions to develop points, and provide a concluding statement or section. (WI2.2)

 RESEARCH TO BUILD AND PRESENT KNOWLEDGE (W1.7, W2.7, W3.7, W4.7, W5.7)

Participate in shared research and writing projects (e.g., read a number of books on a single topic to produce a report. (W2.7)

SPEAKING AND LISTENING:

 PRESENTATION OF KNOWLEDGE AND IDEAS (SL1.6, SL2.6, SL3.6, SL4.6, SL5.6)

Produce complete sentences when appropriate to task and situation in order to provide requested detail or clarification. (SL2.6)

FT22-2S1014

Created by: Paula Cirillo, 2009 Magic Tree House Teacher of the Year, Peach Hill Academy, Moorpark, California






Lesson Plan Magic Tree House Fact Tracker: American Revolution

The ABC's of the American Revolution

An informative research book with an ABC structure



The student goals for this project are threefold:

- 1. To interact with the book for research
- 2. To choose the important vocabulary (expert language) for the topic
- 3. To write the facts in their own words

MATERIALS NEEDED

- American Revolution Fact Tracker
- Fact Tracking ABC Word Chart for each student (enclosed)
- ABC Booklet for each student (enclosed)

DIRECTIONS:

- Read or show some ABC mentor texts from your classroom or school library before and throughout the project, so the students can see the structure of this research project.
- As students read the <u>American Revolution</u> Fact Tracker, they choose important vocabulary words for each letter of the alphabet, write the word on the ABC Tracking chart, and note the page number. Additional books from other authors or the companion to this Fact Tracker can be used as a second resource for the project.

FT22-2LP1014

Created by: Paula Cirillo, 2009 Magic Tree House Teacher of the Year, Peach Hill Academy, Moorpark, California

- When students complete the ABC Tracking chart, they refer back to the word and page number and find it in the book. They write the fact (in their own words) and illustrate.
- **HINT**: The students sometimes have difficulty finding a word for a letter of the alphabet. You can help them in several ways.
 - a) Teach them about "wordplay". For example, with the letter X, use it as the second letter of the word and make it an adjective, such as X is for eXtremely. It is eXtremely cold in Antarctica.
 - b) It is okay to add to their vocabulary and **teach them a new word** when they are stuck.
 - c) Teach them to use the **index** to find words.
- Suggestion

First graders can write the word and illustrate.

Second graders can write a one sentence fact and illustrate.

Third graders and above can write several sentences and illustrate.

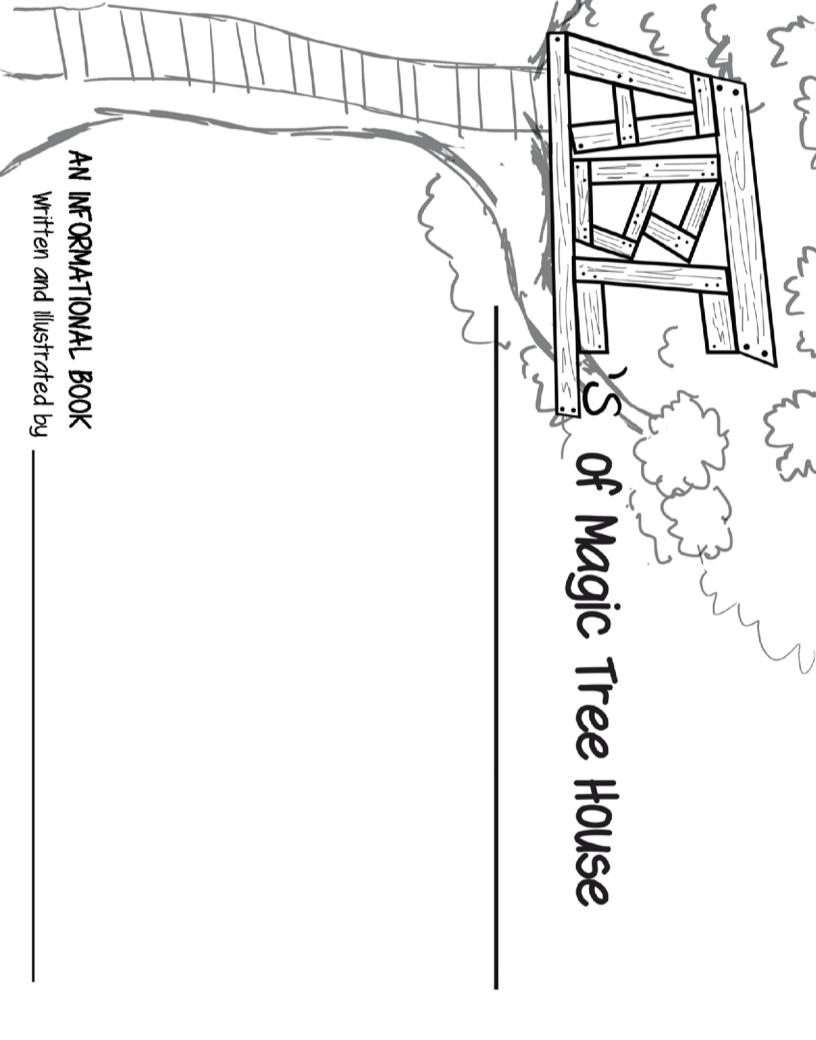
Please note that there are two separate Y – Z pages enclosed. One page ends
the book with an ABOUT THE AUTHOR section and the other with a
CONCLUDING SENTENCE section. You choose how you would like to end it,
depending on the grade level and standard(s) you would like to cover.

TO VIEW STUDENT SAMPLE (SECOND GRADE): CLICK HERE

FACT TRACKING the ABC's of Magic Tree House

Student Name:

U pg. #	O pg. #	K	G pg. #	A pg. #
V pg. #	P pg. #	L pg. #	H PE. #	B
W pg. #	Q pg. #		TOPIC	C pg. #
X pg. #	R pg. #		5IC	D pg. #
Y	S Pg. #	M Pg. #	Pg. #	Pg. #
Z Pg. #	T Pg. #	N Pg. #	J P5 #	F #



is for	B) is for
S is for	(D) is for

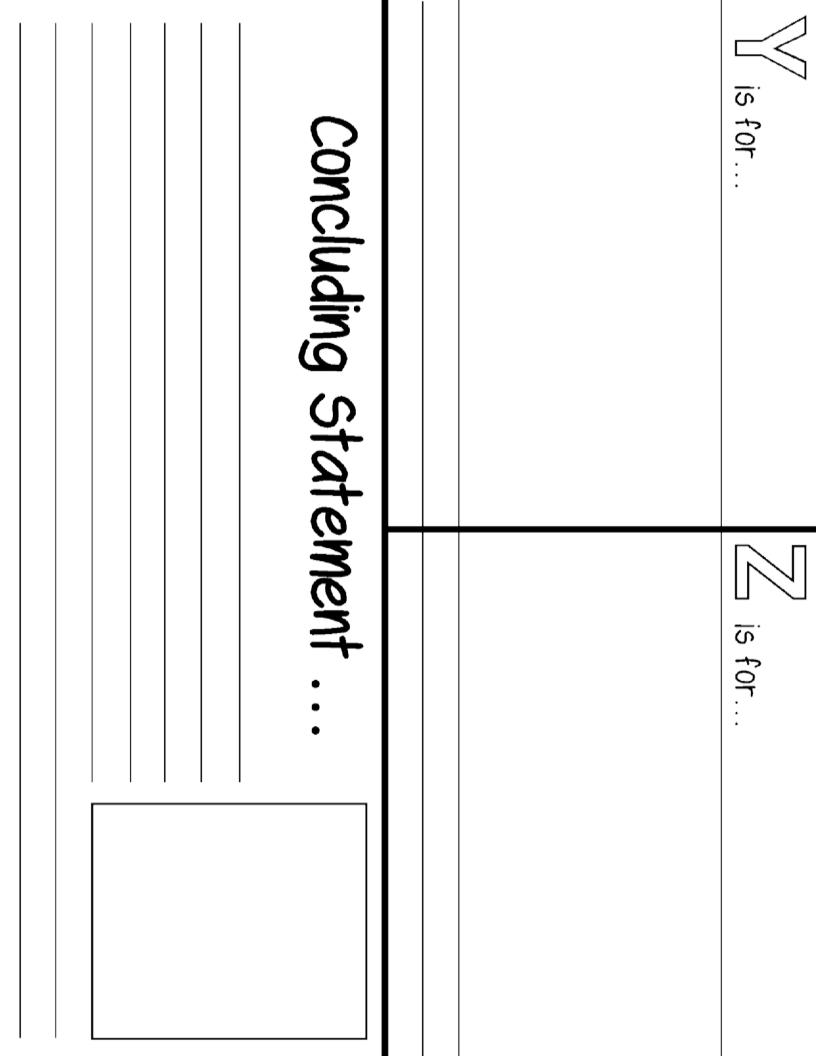
is for	is for
(द्री is for	is for

is for	
is for	is for

is for	is for
O is for	s for

(is for	is for
S is for	is for

lis for	W is for
Wis for	is for



	About The Author				is for
Copyright ©	•	assroom Adve	entures Program, all rights reserve	d	is for