



# Lesson Plan Summary Magic Tree House #37: Rhinos at Recess

# "Let's Draw with Jack and Annie: Animals of the Savanna"

### **EACH STUDENT WILL:**

- Read and discuss animals found in #37 Rhinos at Recess
- Use the attached step by step cards or follow teacher directed draw instruction to create one or more of the animals from the savanna.
- Create the image of the animal.
- Compare and contrast each step of the drawing process.
- Add the background environment.

# COMMON CORE STANDARDS ADDRESSED:

### **READING:**

• KEY IDEAS AND DETAILS (RI1.1, RI2.1, RI3.1, RI4.1)

Ask and answer such questions as who, what, where, when, why and how to demonstrate understanding of key details in a text, (RI2.1)

### CALIF. ARTS STANDARDS:

 CREATING - ANCHOR STANDARD 3: REFINE AND COMPLETE ARTISTIC WORK (3.VA:Cr3)

Discuss, reflect, and add details to enhance an emerging artwork's meaning.

37-3S0423

Created by Carol Hartnett, Adjunct Professor, California State University Channel Islands





# Lesson Plan Magic Tree House #37: Rhinos at Recess

"Let's Draw with Jack and Annie:
Animals of the Savanna"



This lesson activity includes drawing cards for the teacher to use as a directed draw or to be use independently, such as in a learning center.

### Students can:

- create a sketchbook.
- use certain animals to illustrate reports and fact sheets.
- use the completed animal drawing as a diagram for labeling.
- use the drawing as a graphic organizer for facts about the animal or savanna.


### **MATERIALS:**

- Copies of Magic Tree House #37 Rhinos at Recess
- Printable Step by Step Animal drawing cards (Appendix)
- Drawing paper and sketching tools


7-3LP0423

Created by: Carol Hartnett, Adjunct Professor, California State University Channel Islands

# Draw a Rhino Signature Signatur




## Draw a Red-billed Oxpecker










# Draw a Giraffe

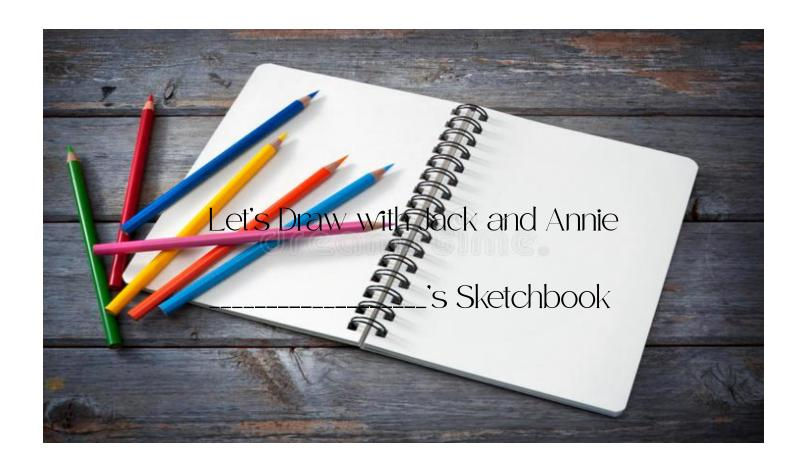


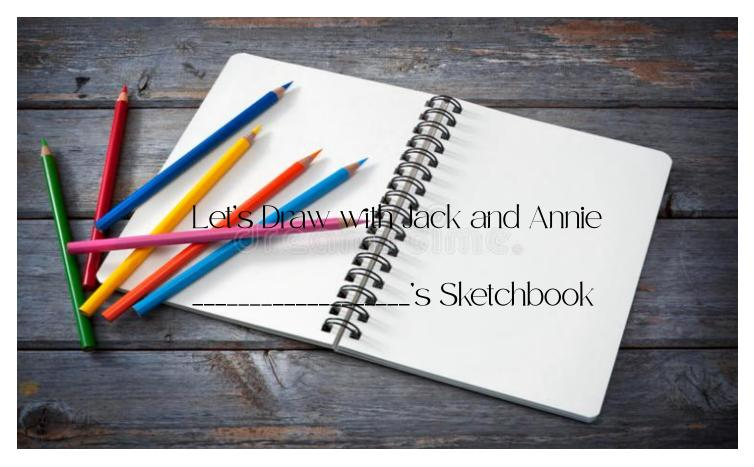




# Draw a Bush Baby







Copyright © 2023, Mary Pope Osborne, Classroom Adventures Program, all rights reserved.