



# Lesson Plan Summary Magic Tree House #38: *Time of the Turtle King*

"Morgan's Message"

Rhyming Words and Citing Passages

#### **EACH STUDENT WILL:**

- Read about the many creatures, plants, terrain, and volcanoes of the Galapagos Islands
- Find words in an ABCB poetry rhyming style in Morgan's message
- Learn or review new vocabulary words such as rhyme, stanza and cite among others
- View a video clip of children on a family trip while being introduced to the Galapagos Islands
- Listen to Read-a-Loud of books by other authors for secondary resources
- Analyze the clues in Morgan's poem and cite the passages that prove it
- Write sentences to explain how Jack and Annie solve the clues in the poem

# COMMON CORE STANDARDS ADDRESSED:

#### READING:

• KEY IDEAS AND DETAILS (RI1.1, RI2.1, RI3.1)

Ask and answer such questions as who, what, where, when, why and how to demonstrate understanding of key details in a text, (RI2.1)

• CRAFT AND STRUCTURE (RI1.4 RI2.4, RI 3.4)

Describe how words and phrases (e.g., regular beats, alliteration, rhymes, repeated lines) supply rhythm and meaning in a story, poem, or a song (RL2.4)

 RANGE OF READING AND LEVELOF TEXT COMPLEXITY (RL2.10, RL3.10)

...read and comprehend literature, including stories and poetry in gr.2-3 text complexity band proficiently, with scaffolding needed at the high end of the range (RL2.10)

#### WRITING:

 PRODUCTION AND DISTRIBUTION OF WRITING (W2.5, W3.5)

With guidance and support from adults and peers, focus on a topic and strengthen writing as needed by revising and editing (W2.5)

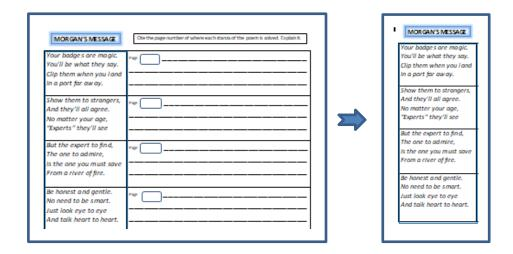
38-2S0423

Created by: Paula Cirillo, 2009 Magic Tree House Teacher of the Year, Los Angeles, California

## **#38 Time of the Turtle King**

### Rhyming Words and Citing Passages

### Morgan's Message - a two part lesson



### **MATERIALS NEEDED:**

- Copies of #38 TIME OF THE TURTLE KING book
- Morgan's Message worksheet (after Resources)
- Teacher Suggested Answer Sheet (after Resources)
- Suggested books for additional resources (in Resources)
- Suggested video clips for anticipatory lesson openers (in Resources)
- One file folder for each student to store lesson activities (optional)

### PREP:

- Tri-fold the activity sheet placing the poem on top. The students can use it
  as a bookmark if they have their own book, or store it in a folder with the
  other activities used in *TIME OF THE TURTLE KING*.
- Pre-view the Resource section for other related books and video clips to use as anticipatory activities to provide schema for the students.

### **DIRECTIONS:**

PART ONE: <u>FIND THE RHYMES</u> - A quick lesson to teach students to recognize an ABCB pa<sup>-</sup> ern of rhyming.

- **1.** Give each student a copy of the *Morgan's Message worksheet*.
- 2. Teach or review the concept of a stanza (a grouped set of two or more lines in order to divide a poem).
- 3. Teach or review the ABCB style of poetry. (Lines two and four in each stanza rhyme).
- 4. Tell the students to find the rhyming words in each one of the four stanzas in the poem and circle them.
- **5.** To extend this lesson, show the Magic Tree House books #'s 30 -37, where Morgan's messages are also in an ABCB poem style. Or challenge them to find poems in other poetry books and search for this pattern.


# PART TWO: <u>FIND IT AND PROVE IT</u>- This part of the lesson will continue throughout this book's reading.

- 1. The student will open their tri-fold bookmark atter reading Chapter 2.
- 2. Re-read the poem together.
- 3. Ask the students if the first stanza has been solved yet. Guide them to see that the first stanza is solved on page 16 if they don't already know. They write 16 in the square for the page number. Next, they will write what proves that it was solved.
- 4. As the students follow Jack and Annie's adventure, they will con6 nue to solve each stanza of the poem. The student will write the page number in the box to cite where they solved the clue. Next, the student will write a sentence proving how they know it was solved.

### **RESOURCES**


# PREVIEW THE BOOKS AND VIDEO CLIPS AHEAD OF TIME TO DETERMINE WHEN YOU WOULD LIKE TO USE THEM

### **BOOKS:**



# MAGIC TREE HOUSE FACT TRACKER: SNAKES AND OTHER REPTILES by Mary Pope Osborne and Natalie Pope Boyce


This non-fic6on book includes informa6on on rep6les in the Galapagos Islands, a chapter on Turtles and Tortoises, and informa6on on Chinese Turtle Myths



### ISLAND A Story of the Galapagos By Jason Chin

A non-fic6on picture book on the birth of the Galapagos Islands and how they came to be filled with plants and animals that, at one 6me, could not be found anywhere else on earth.

Sunstone Montessori: Read-A-Loud (11:18) https://www.youtube.com/watch?v=3Qh8qAZCKUQ



# TAKE YOUR TIME...A Tale of Harriet, the Galapagos Tortoise By Eva Furrow and Donna Jo Napoli Illustrated by Laurel Mole

A fictional picture book about a tortoise who learns that every animal has a rhythm that works. Beautiful pictures to refer to for this project.

Reading Out Loud 4 Kids (5:53)

https://www.youtube.com/watch?v=MgbNZRrmCGE

### **VIDEO CLIPS:**

- The Galapagos Islands South America with Kids...Born with a backpack
   Video by MocomiKids (4:07) <a href="https://www.youtube.com/watch?">https://www.youtube.com/watch?</a>
   v=IS1o9B4vgzM&pp=ygUmdmlkZW9zIGJ5IG1vY29taWtpZHMgZ2FsYXBhZ29zIGlzbGFuZHM%3D
- 10 things about the Galapagos / Facts for kids / Hogie the Globehopper
   Geography Cartoons for Kids (2:41)
   <a href="https://www.youtube.com/watch?v=e1qaZKsflQg">https://www.youtube.com/watch?v=e1qaZKsflQg</a>
- Galapagos Tortoises/Kid Reporter Dominique/ Video by What Now (3:15)
   <a href="https://www.youtube.com/watch?v=HAt\_ufa53eA">https://www.youtube.com/watch?v=HAt\_ufa53eA</a>
- Greatest Animals of the Galapagos/Awesome 8 / Nat Geo Kids (2:40)
   <a href="https://www.youtube.com/watch?v=Dk5\_JoPqPFk">https://www.youtube.com/watch?v=Dk5\_JoPqPFk</a>

## **MORGAN'S MESSAGE**

Cite the page number where each stanza of the poem is solved. Explain it.

Your badges are magic. You'll be what they say. Clip them when you land In a port far away.	Page
Show them to strangers, And they'll all agree. No matter your age, "Experts" they'll see	Page
But the expert to find, The one to admire, Is the one you must save From a river of fire.	Page
Be honest and gentle. No need to be smart. Just look eye to eye And talk heart to heart.	Page

### **Teacher Answer Sheet**

The goal of this lesson is for the student to make a connection between Morgan's message and when Jack and Annie prove it. Students may come up with their own connections and page numbers. That is okay, as long as they can justify it. This is only a suggested answer key.

